

# DATA SHEET

**SUBSEA INSPECTION - ROV-iT** 





## THE PURPOSE

This document is composed to assist our clients and the supply chain with a high-level understanding of the benefits and services aassociated with our ROV-iT system.





































www.sonomatic.com 3 2 DATA SHEET - SUBSEA INSPECTION - ROV-iT

## SUBSEA INSPECTION - ROV-iT

Sonomatic – the world's leading provider of automated ultrasonic subsea inspection for more than 30 years — has developed a range of ROV-deployed tools that offer significant advantages over traditional diver-deployed systems. Among the key benefits, is the ability to carry out inspection work without the need for a dive support vessel, and at much greater depths.

Sonomatic has strategically-placed offices which allow us to respond to clients globally and supply a range of quality products backed




by outstanding customer service. As well as providing field services, we also offer training and consultancy at our UK bases and at clients' premises anywhere in the world.

Our commitment is to enhancing asset performance through applied, innovative technology, and delivering these benefits to our customers through our products and services. We are also committed to working with our customers as value-added partners to fully maximise the benefits of inspection technology.

## **ROV TOOLS AND INSPECTION TECHNIQUES**

Sonomatic's ROV-deployable ROV-iT tools have been designed for inspecting the parent material and welds on pipelines, risers, caissons, and structural assets. The tools are adaptable, operating on both horizontal and vertical pipes ranging from 6" to 30" diameter. A range of inspection techniques can be deployed, including:

- **Orrosion Mapping**
- Time of Flight Diffraction (TOFD)
- **Omputed Tomography**
- Dynamic Response Spectroscopy (DRS)
- ♥ The scanner can also be utilised for component profile measurement and Alternating Current Field Measurements.



The tools are built around Sonomatic's extensive field experience with challenging subsea inspections and integrate our proven Microplus ultrasonic systems and software with bespoke in-house designed scanner hardware.



## **INSPECTION PROCESS**

The ultrasonic system is attached to the ROV via a short 10m umbilical and can be deployed attached to the work class ROV (ROV-iT 12 & 18).

The scanner harnesses its power supply and data communication feeds from the ROV, making it a very versatile system.



is needed.

Data is transferred in real The ultrasonic system is highly configurable time back to the surface for each specific application and provides through the ROV umbilical a comprehensive range of presentation and no additional cabling formats including A, B, C and D-Scans.

After positioning by the ROV, the scanner is fully controlled by the inspection team topsides.



The data is analysed real time using Sonomatic's proprietary software routines and analysis algorithms to allow accurate and reliable results to be provided in single or composite images for each inspection location.

The full data sets, including individual A-Scans, are also stored for detailed post inspection analysis and comparison with previous/future data.



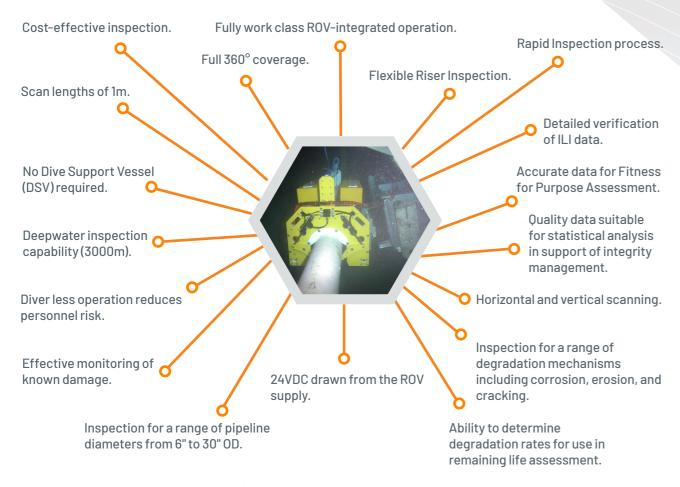


The inspection systems are pressured-rated to 3000m and have been utilised in the field to 1430m water depth to date. Minimal dredging required for 360-degree coverage, (500 mm below pipeline).

Recent developments allow subsea inspection of concrete weight coated pipelines through the use of subsea Computed Tomography.

4 | DATA SHEET - SUBSEA INSPECTION - ROV-iT

## **KEY BENEFITS**



They can be used for the following applications:

- Verification of ILI tool findings

- **♦** Inspection for fatigue cracking (TOFD/Phased Array)

- (V) Inspection of Subsea fabrication and repair welds (TOFD and automated pulse echo/Phased Array)
- $\bigcirc$  Component geometry measurement including ovality inspection (0  $^{\circ}$  line scans).

## **OA AND HS&E**

Sonomatic operate under an integrated QHSE management system and are committed to the highest quality and safety of service provision | ISO 9001: 2015: 00007140 | ISO 14001:2015:00037371 | ISO 45001:2018:00037372 | ISO 17020: 2012: 4276 | Achilles FPAL Verified: 076712 | SEQual 1988 | British Safety Council Member: S0388440 |



## **CONTACTS**

## **EUROPE AND AFRICA**

#### **Graham Marshall**

Subsea Project Manager

- T: +44(0)1224823960
- E: Graham.Marshall@sonomatic.com

#### Stuart Ley

Topside Project Manager

- T: +44(0)1224823960
- E: Stuart.Ley@sonomatic.com

#### Danielle Gunns

Project Delivery Manager (Warrington)

- T: +44(0) 1925 414 000
- E: Danielle.Gunns@sonomatic.com

#### John Lilley

Senior Technical Consultant

- T: +44(0)1925414000
- E: John.Lilley@sonomatic.com

### **AUSTRALASIA**

#### Jonathan Millen

Australia West Coast Project Manager

- T: +61 415 850 346
- E: Jon.Millen@sonomatic.com.au

#### Judd McCann

Australia East Coast Project Manager

- T: +61 488 442 019
- E: Judd.McCann@sonomatic.com.au

#### Zach McCann

South East Asia Regional Manager

- T: +61 404 797 670
- E: Zach.McCann@sonomatic.com.my

#### Alex Cesan

Australia & South East Asia General Manager

- T: +61 498 442 666
- E: Alex.Cesan@sonomatic.com.au

## **AMERICAS**

#### Esteban Cesan

General Manager Americas

- T: +1832 977 0303
- E: Esteban.Cesan@sonomatic.com

## MIDDLE EAST

#### Gordon Reid

Regional Manager

- T: +971 26 580 708
- E: Gordon.Reid@sonomatic.com





www.sonomatic.com

www.cwl.group